

# **STANDARD CONSTRUCTION**

## FRAME:

22 GAUGE GALVANIZED STEEL PROVIDED WITH GASKET ALL AROUND BOTTOM EDGE WILL BE NOTCHED – KNOCK OVER FOR EASY FIXING UNTO THE DUCT

SIZES OF 20 GAGUE FOR 450 X 450 AND BIGGER

## **DOOR**:

24 GAGUE GALVANISED STEEL FOR SIZES UP TO 14" X 14 " AND 22 GAUGE FOR LARGER SIZES . DOOR IS DOUBLE SKIN TYPE WITH 1" FIBER INSULATION .

#### LOCKS

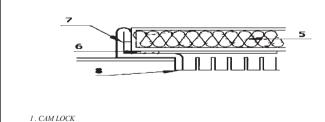
GALVANIZED CAM LOCKS

### SIZES :

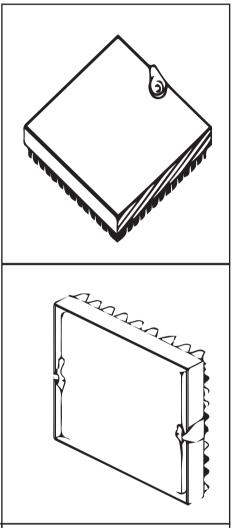
MINIMUM SIZES : 6" WIDTH X 6" HEIGHT

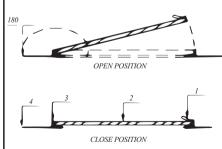
#### **OPTIONS**

- DOOR CAN BE SUPPLIED WITHOUT INSULATION OR WITH 1" or 2 " INSULATION
- DOOR CONSTRUCTION : AVAILABLE WITH 22 GAGUE GALVANIZED FOR ALL SIZED
- DOOR & FRAME CAN BE SUPPLIED WITH STANINLESS STEEL CONSTRUCTION



- 2 . GALVANIZED STEEL DOOR
- 3 . HINGES 4 . DUCT
- 5. INSULLATION
- 6. GASKET FRAME 7. NOTCHED - KNOCK OVER EDGE FOR EASY FIXING





SAIF QATAR DUCT-FAB P.O.Box: 12438 | Doha - QATAR Tel. No. +974 4417 1230 Fax No. +974 4460 1250 Email: info@saif-qatar.com www.saif-qatar.com

